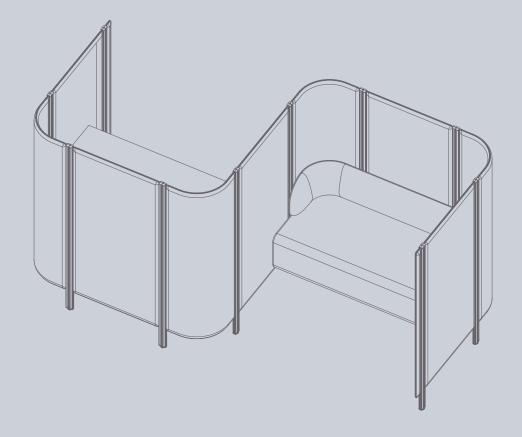
# aspect

Habitat Specification Sheet.




Habitat is a light, flexible, high-performing acoustic furniture system which represents the combined expertise of the three partners; Aspect, Autex and Blender.

aspect\*



blender



Page 2 aspectfurniture.com

aspect\*

The design is a modular system that can be expanded and quickly adapted to accommodate a range of office needs and individual working styles.





Habitat's high-performing Autex acoustic panels provide an essential barrier between thinking space and open-plan office activity. While the multipurpose settings capitalises on space to provide a resolved, ergonomic retreat for those everyday processes.

Habitat furniture systems are designed and made in New Zealand as well as being fully GECA (Good Environmental Choice Australia) and ECNZ (Environmental Choice New Zealand) certified. Products are certified against environmental performance criteria across its life cycle to ensure they deliver better environmental outcomes.

Page 3 aspectfurniture.com



Micro work environment.

A design collaboration between Aspect, Autex and Blender.

Designed & made in Australasia.

Materials Autex Cube panels

Aluminium frame

Variations Please refer to configurations, pages 5 & 6

Size Please refer to configurations, pages 5 & 6

Colourways Autex Cube colourways

Dulux suggested powdercoat matches

Warranty 10 year warranty for normal commercial use

Certifications GECA **ECNZ** 



#### Habitat workpoint configurations.

Each Habitat configuration is available in either 600mm or 800mm panels, resulting in 1200mm & 1400mm desk widths.



#### Open Single

W1258 H1325 D1006

3 x 600 panels 2 x end panels 2 x 90° full corners

6 x post extrusion assemblies 4 x large brackets 2 x autex brackets

1 x 1200 x 700 desk 1x PU01RUG15 pop-up

1x lamp mount



#### Single Semi Private

W1875 H1325 D1258

5 x 600 panels 2 x end panels 3 x 90° full corners

9 x post extrusion assemblies 4 x large brackets 6 x small brackets

1x autex bracket

 $1 \times 1200 \times 1800$  wrap around desk  $1 \times 1200 \times 1800$  wrap around desk

1 x PU01RUG15 pop-up 1 x lamp mount



#### Semi Private Side to Side

W1875 H1325 D2492

8 x 600 panels

2 x 600 half panels 4 x 90° half corners

2 x 90° full corners 4 x end panels

15 x post extrusion assemblies

8 x large brackets 12 x small brackets 2 x autex brackets

 $2 \times 1200 \times 1800$  wrap around desks  $2 \times$  corner shelves

2 x PU01RUG15 pop-ups

2 x lamp mounts



#### Semi Private Back to Back

W3726 H1325 D1258

9 x 600 panels 6 x 90° full corners

2 x end panels

15 x post extrusion assemblies 8 x large brackets

12 x small brackets

2 x autex brackets

2 x 1200 x 1800 wrap around desks

2 x corner shelves

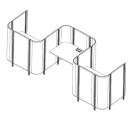
2 x PU01RUG15 pop-ups



#### 2 Bay Open Single

W2492 H1325 D1258

5 x 600 panels 2 x end panels 4 x 90° full corners 10 x post extrusion assemblies 8 x large brackets 4 x autex brackets 2 x 1200 x 700 desks 2 x PU01RUG15 pop-ups 2 x lamp mounts



#### 3 Bay Open Single

W3726 H1325 D1258

7 x 600 panels 2 x end panels 6 x 90° full corners 14 x post extrusion assemblies 12 x large brackets 6 x autex brackets 3 x 1200 x 700 desks 3 x PU01RUG15 pop-ups 3 x lamp mounts





#### Habitat soft seating configurations.

Each Habitat configuration is available in either 600mm or 800mm panels, resulting in 1200mm & 1400mm couch and desk widths.



#### 2 Bay Open Single With Seat

W2492 H1325 D1258

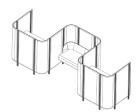
5 x 600 panels 2 x end panels 4 x 90° full corners

4 x small brackets 2 x autex brackets

1 x 1200 x 700 desk 1 x seat

10 x post extrusion assemblies 4 x large brackets

1 x backrest 1 x PU01RUG15 pop-up 1 x lamp mount



#### 3 Bay Open Single With Seat

W3726 H1325 D1258

7 x 600 panels 2 x end panels 6 x 90° full corners 14 x post extrusion assemblies 8 x large brackets

4 x small brackets 4 x autex brackets 2 x 1200 x 700 desks 1x seat

1 x backrest 2 x PU01RUG15 pop-ups 2 x lamp mounts



#### Double Facing Seated

W1875 H1325 D1258

4 x 600 panels 2 x end panels 4 x 90° full corners

9 x post extrusion assemblies 1x large bracket 8 x small brackets 1 x table bracket right 1 x table bracket left 1 x 1280 x 500 desk

2 x seats 2 x backrests

#### Habitat. Accessories.



#### Convenience Hook

Mountable bag and coat hook.

Slides into the extrusion bar.



#### Lighting Mount

Adjustable lighting mount designed specifically for the Tolomeo Mini Lamp.

Slides into the extrusion bar.



#### Tolomeo Mini Lamp

Attaches to lighting mount. Tolomeo Mini Lamp to be purchased separately.



#### Power Up

Pop-up power and data supply.



#### Habitat component inventory.



Panel W600 H1325 W800 H1325



90° Corner Panel w300 H1325 D300



Three Way Panel W600 H1325 D300



Post Extrusion W45 H1325



End Panel w60 H1325



Desk W1200 D700 H25 W1400 D700 H25



Wrap Around Desk W1200 D1800 H25 W1400 D1800 H25



Corner Shelf W955 D446 H25



Seat & Back Rest W1200 D490 W1400 D490



Seated Desk W1280 D500 H25



### Colourways & Finishes.

### Habitat Autex Cube™ colourways & Dulux colour matches for panels.

Cube™ acoustic panels reject the restraints of traditional acoustic panels, offering versatility and creative freedom in place of dull conventionality. A blank canvas for customisation, Cube panels can be cut, moulded, printed, pressed, and grooved to create high-performance acoustic features for any interior space. Made from 100% polyester fibre, Cube realises innovative design concepts without pomp or circumstance.

- Delivers excellent acoustic performance
- Solid colour and smooth finish, with no edging or capping required
- Highly durable, providing long-term stability and performance
- Easily customisable
- Made locally

Cube Colour	Dulux Colour Match	Cube Colour	Dulux Colour Match
Cavalier	Metro Silver Pearl	Tree House	Permanent Green
Rosada	Mannex White	Gherkin	Karaka
Sargazo	Scoria	Falling Water	Wizard
Ironbank	Scoria	Muralla	Storm Blue
Zenith	Orange X15 Gloss	Pinnacle	Slate Blue
Beehive	Desert Sand	Petronas	Black Matt
Sendao	Sunshine Gloss	Empire	Slate Matt
Opera	Rivergum Beige	Flatiron	Ghost Grey
Parthenon	Rivergum Beige	Savoye	Titania
Acros	Mist Green	Pavilion	Metro Silver Pearl
Granny Smith	Permanent Green		

### Laminex colourways for desking surfaces.

The Laminex range is available for desking finishes. Proudly Australian made, Laminex is a responsibly sourced, low emission product.

Please view the full range here.

Custom finishes available upon request.




### Colourway Examples.


Habitat Autex Cube™ colourways & Dulux colour matches.








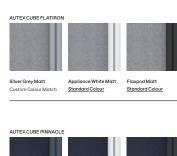





















### Colourway Examples.

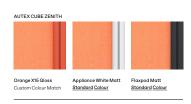
Habitat Autex Cube™ colourways & Dulux colour matches.



















Page 10 aspectfurniture.com



We are creative problem solvers that champion original thinking. We love sharing ideas, taking something and making it better together.

Please get in touch with us, we'd love to discuss your project.

**Australia** 1800 696 334

infoau@aspectfurniture.com

New Zealand 0800 323 220 info@aspectfurniture.com

aspectfurniture.com